


LISBOA 1893

C2 TOWNHOUSES

V3 TOTAL AREA 412 sqm

GCA	215 sqm
GARDENS	81 sqm
BALCONY	13 sqm
ROOFTOP	103 sqm

A - BOX AREA 40.6 sqm





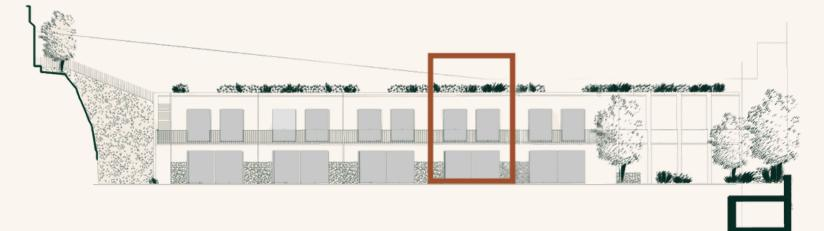


Image simulated for illustrative purposes and may be subject to change. The plans and respective dimensions may vary due to technical, structural requirements and/or at the request of the competent authorities.



LISBOA 1893

C2 TOWNHOUSES





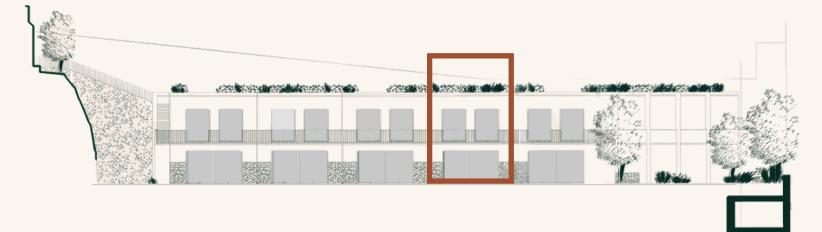


Image simulated for illustrative purposes and may be subject to change. The plans and respective dimensions may vary due to technical, structural requirements and/or at the request of the competent authorities.